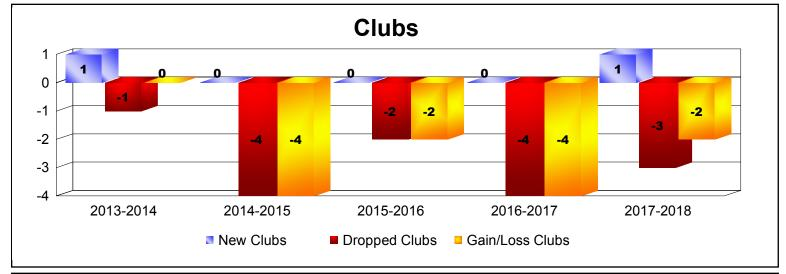
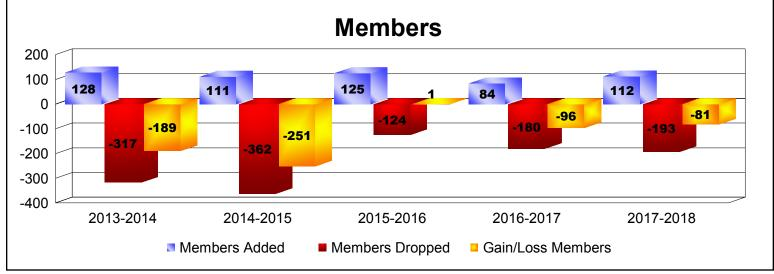
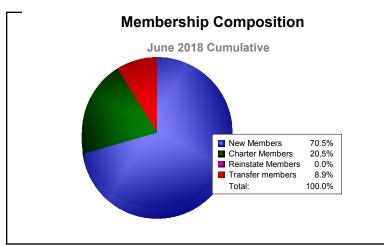
District 118 T

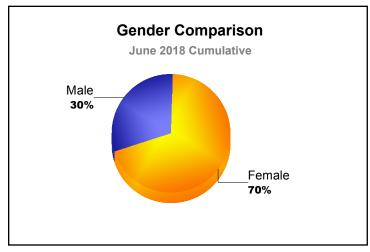
As of June 2018 Cumulative

Year	New Clubs	Dropped Clubs	Gain/ Loss Clubs	New Members	Charter Members	Reinstate Members	Transfer Members	Total Member Added	Total Members Dropped	Gain/ Loss Members
2013-2014	1	-1	0	95	21	2	10	128	-317	-189
2014-2015	0	-4	-4	69	14	9	19	111	-362	-251
2015-2016	0	-2	-2	111	6	3	5	125	-124	1
2016-2017	0	-4	-4	67	5	1	11	84	-180	-96
2017-2018	1	-3	-2	79	23	0	10	112	-193	-81
Average	0	-3	-2	84	14	3	11	112	-235	-123









MBR0065 Page 1 of 1 8/27/2018 9:22:44AM